

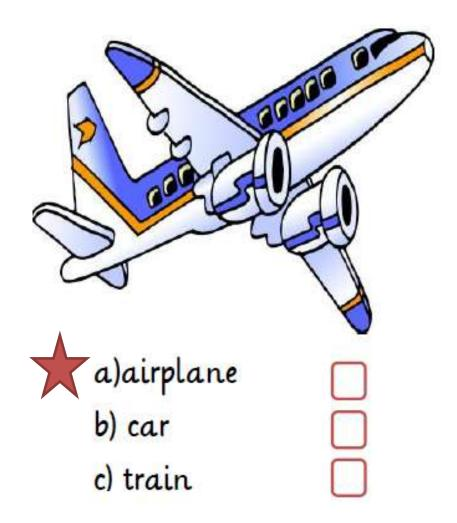
# Means of transport







Look at the pictures and choose the correct option

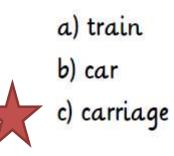





a) train b) bus c) ambulance









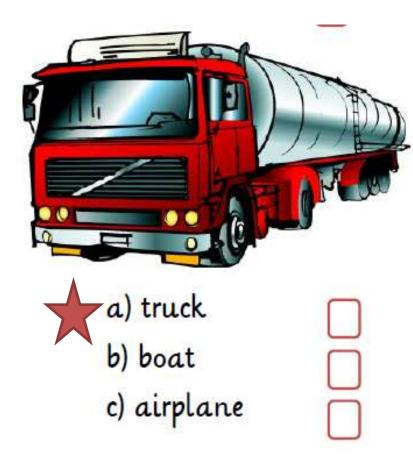




a) car b) bus c) ambulance

> a) truck b) motorbike c) ambulance







a) boat b) bike c) airplane





a) boat b) motorbike c) ambulance





a)boat b) tractor c) train





a)boat b) truck c) bike







dangerous

danger

noun





NOVOSUNK.ru

## pedestrian



## traffic lights



#### traffic signs



#### traffic warden



## zebra crossing



## yellow lines



NOVOSUNK. IL

#### parking zone



#### pavement



#### wear a seat belt



NOVOSUNK. PL

#### walk straight across the road



#### look both ways



#### run onto the road



## Выбежать на дорогу

## talk to the driver






#### walk on the pavement



## lean out of the window



#### Match the word and the word definition

Parking zone	A person who is on foot, not by car/ bike, etc.
Pedestrian	White stripes on the road. People can cross the road on it.
Zebra crossing	A sign on the road.
Traffic warden	An area which people use for walking.
Pavement	A name of a job. This person watches the traffic and makes it safe.
Traffic sign	A place where you can park a car.

#### When on the street

When in the car

## When on the bus

- don't talk to the driver .
- don't lean out of the window.
- look both ways before crossing.
- don't run onto the road.
- wear a seat belt.
- sit in the back if you are under 12.

# Imperative

#### Talk to the driver! Don't talk to him!

#### Wear a seat belt! Don't wear a seat belt!

#### Lean out of the window! Don't lean out of the window!

3. Correct the sentences to make them true.

- Don't wear a seat belt when you are in the car!
- Run onto the road to cross it quickly!
- Talk to the driver, when in the bus!
- Don't walk on the pavement! Walk on the road!
- Don't look both ways before crossing!

#### 2. Say why you must/mustn't:

- wear a seat belt
- · look both ways when you cross the road
- walk on the pavement
- talk to the driver
- run onto the road
- lean out of the window

Match the words in columns A and B to make phrases. In pairs discuss what is dangerous/safe to do in your country.



6 B

7 A

walk straight look run onto talk to

Α

wear

walk on

lean out

#### It's safe to wear a seat belt.

It's dangerous to walk straight across the road.

It's safe to look both ways before crossing the road.

It's dangerous to run onto the road.

It's dangerous to talk to the driver.

#### В

- the window
- B the pavement
- C the driver
- D the road
- E both ways
- F across the road
- G a seat belt

It's safe to walk on the pavement.

*It's dangerous to lean out of the window.* 



#### What do you think the text is about?

#### It's about the road safety.

### Be Safe on the Road!



1) .....: Look for a zebra crossing or a traffic lights crossing.

Don't cross between parked cars. Stop before you walk onto the road. Stand on the pavement near the kerb. Listen and look both ways for traffic. Make sure it's clear and walk straight across the road. Don't run.

2) .....: Make sure your bike is in good working condition.

Check your brakes and tyres regularly. Wear a bicycle helmet.

Ride with the **flow** of traffic, not against it. Use bike **lanes**.

Wear bright clothes in daytime.

Never carry a second person on your bike.





3) .....: Stand well back until the bus has stopped completely.

Don't push others when you enter the bus. Sit down in your seat quietly and quickly. If there aren't free seats, use handgrips. Don't talk to the driver or **annoy** others on the bus.

Don't lean out of the window. Don't wave from the window.

4) .....: Always sit in the back seat if you are under twelve years old. Wear a seat belt. Don't block the rear view mirror. Don't play with the car door handles. Always use the door on the pavement side to get out of the car.





a) \(\carcollembrace) Look at the text and its title on
p. 27. What do you expect to read in it?
Listen, read and check.

#### What do you think the text is about?

#### It's about the road safety.

#### Be Safe on the Road!



1) .....: Look for a zebra crossing or a traffic lights crossing.

Don't cross between parked cars. Stop before you walk onto the road. Stand on the pavement near the kerb. Listen and look both ways for traffic. Make sure it's clear and walk straight across the road. Don't run.

Make sure your bike is in good working condition.

2) .....

Check your brakes and tyres regularly. Wear a bicycle helmet.

Ride with the **flow** of traffic, not against it. Use bike **lanes**.

Wear **bright** clothes in daytime. Never carry a second person on your bike.





#### 3) .....

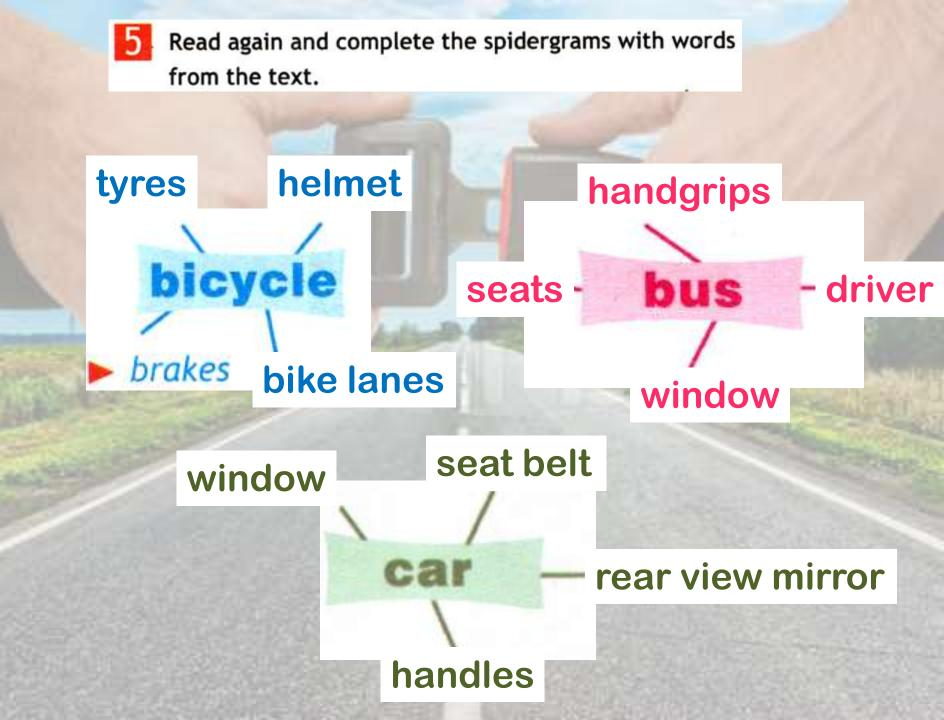
Stand well back until the bus has stopped completely.

Don't push others when you enter the bus. Sit down in your seat quietly and quickly. If there aren't free seats, use handgrips. Don't talk to the driver or **annoy** others on the bus.

Don't lean out of the window. Don't wave from the window.

4) .....: Always sit in the back seat if you are under twelve years old. Wear a seat belt. Don't block the rear view mirror. Don't play with the car door handles.

Always use the door on the pavement side to get out of the car.



Be careful when you cross the street .... foot.

A in **B** on **C** by

When you travel ... a bus, don't annoy others.

A on **B** from **C** at


Always wear a seat belt when you travel ... a car.

A at **B** on **C** in

28 It's safe to travel ... train.A in B on C by

29 It isn't dangerous to travel ... plane.A on B by C in

30 The library isn't far so I go ... bike.A in B by C on








PLANE





MOTORBIKE





BUS

























**FIRE ENGINE** 

## l can... l know ... l understand...

## lt was...





